SPECIFICATION

Customer:

QUARTZ

Applied To:

Product Name: Speaker

Model Name: KP1530SP1

Drawing No.: KFC2871

Signature of KEPO

Approved by	Checked by	Issued by	Date



Ningbo Kepo Electronics Co.,Ltd.

Address: No.1 Yuyuan Road Dongqian Lake, Ningbo315121, China Tel: +86(574)88371186, 88370330 Fax: +86(574)88370329 http://www.chinaacoustic.com E-mail: kepo@mail.nbptt.zj.cn

Specification for Speaker		Page	2/9
		Revision No.	1.0
Model No. :	lodel No.: KP1530SP1		KFC2871

CONTENTS

- 1. Scope
- 2. General
- 3. Electrical and Acoustic Characteristics.
- 4. Reliability Test
- 5. Measurement Block Diagram & Response curve
- 6. Structure
- 7. Dimensions
- 8. Packing
- 9. Revision

Specification for Speaker		Page	3/9
		Revision No.	1.0
Model No. :	KP1530SP1	Drawing No.	KFC2871

1. Scope

This specification is applied to the dynamic speaker which is used all of the electrical acoustic product.

- -- compact, rich sound
- -- applications: mobile phone, PDA, notebook computer, etc. ..

2. General

2.1 Out-Diameter : Ø15 mm
 2.2 Height : 3.4 mm
 2.3 Weight : 1.45 gr.

2.4 Operating Temperature range:

-20~+70 $^{\circ}\mathrm{C}~$ without loss of function 2.5 Store Temperature range:

-40~+85 °C without loss of function

3. Electrical and Acoustic Characteristics.

Test condition : 15 ~ 35 °C, 25% ~ 85% RH, 860~1060 mbar

	Items	Specification	
1	Impedance	8 Ω ± 15%(at 1Vrms,1.5kHz)	
2	Sound Pressure Level	90dB ± 3dB(1kHz/0.1W/0.1M)	
3	Resonance Frequency	800 Hz ± 20%	
4	Frequency Range	F₀ ~ 20.0kHz	
5	Input Power	Rated 0.5W / Max. 1.0W	
6	Distortion	<10% Max. at 2kHz/2Vrms	
7	Buzz and Rattle	Should not be audible buzzes,rattles when the 2.0V sine wave signal swept at frequency range.	
8	Polarity	When supplied plus D.C. voltage to (+) terminal, the cone diaphragm must move to forward.	

Specification for Speaker		Page	4/9
· · · · · ·		Revision No.	1.0
Model No. :	KP1530SP1	Drawing No.	KFC2871

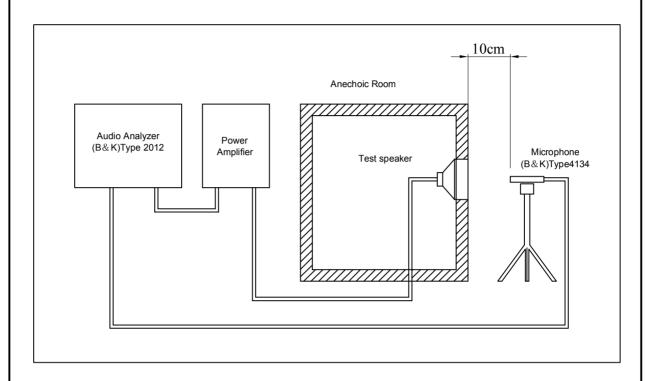
4. Reliability Test

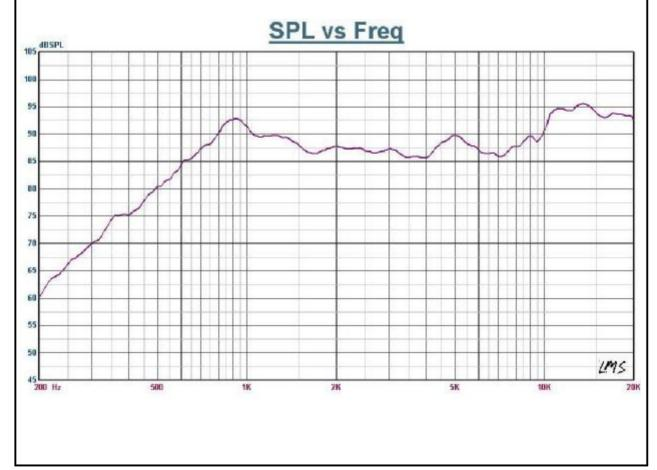
After test(1~7item), the speaker S.P.L . difference shall be within \pm 3dB, and the appearance not exist any change to be harmful to normal operation(e.g. cracks,rusts,damages and especially distortion).

	Item	Specification
1	High Temperature Test	After being placed in a chamber with +85±3 °C for 96 hours and then being placed in natural condition for 1 hour, speaker shall be measured.
2	Low Temperature Test	After being placed in a chamber with -40±3 ℃ for 96 hours and then being placed in natural condition for 1 hour, speaker shall be measured.
3	Humidity Test	After being placed in a chamber with 85 to $90\%R.H.$ at $+40\pm2$ $^{\circ}\mathbb{C}$ for 96 hours and then being placed in natural condition for 1 hour, speaker shall be measured.
4	Thermal Shock Test	After being placed in a chamber at +80 °C for 1 hour, then speaker shall be placed in a chamber at -40 °C for 1 hour(1 cycle is the below diagram). After 6 above cycles, speaker shall be measured after being placed in natural condition for 1 hour.
5	Vibration Test	After being applied vibration of amplitude of 1.5mm with 10 to55Hz band of vibration frequency to each of 3 perpendicular directions for 1 hour, then placed in natural condition for 1 hour, speaker shall be measured.
6	Drop Test	The speaker when mounted in the jig which weight 85g~100g, shall with stand 15 times random drops from a height of 1.5 meter to a concrete floor faced with 5mm thick hard wood board.and be nothing mechanical damage.
7	Load test	After being applied loading white noise with input power 0.5W(2.0Vrms.) for 96 hours, then placed in natural condition for 1 hour, speaker shall be measured.
8	Insulation test	When they are measured with DC 100V the insulation resistance between v.c. terminal and frame must be more than 1 M Ω

Specification for Speaker		Page	5/9
		Revision No.	1.0
Model No.:	KP1530SP1	Drawing No.	KFC2871

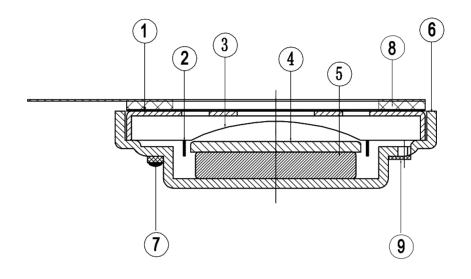
5. Measurement Block Diagram & Response curve





Specification for Speaker		Page	6/9
<u> </u>		Revision No.	1.0
Model No. :	KP1530SP1	Drawing No.	KFC2871

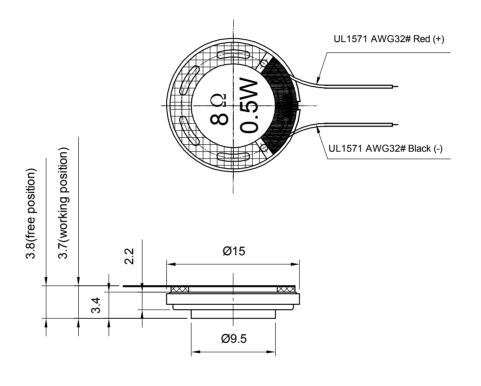
6. Structure

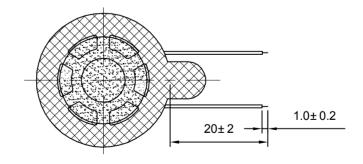


9	Screen	1	net120#	
8	Gasket	1	unwoven fabric	800+2B+800
7	Terminal	1	Epoxy PCB	
6	Frame	1	SPC	
5	Magnet	1	Nd-Fe-B	
4	Plate	1	SPC	
3	Diaphragm	1	PEI	
2	Voice Coil	1	Copper	
1	Сар	1	SPC	
No.	Part Name	Q'TY	Material	Remarks

Specification for Speaker		Page	7/9
		Revision No.	1.0
Model No. :	KP1530SP1	Drawing No.	KFC2871

7. Dimensions





FIRST ANGLE PROJECTION



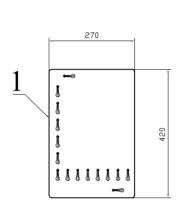
UNIT : Tolerance :

± 0.2

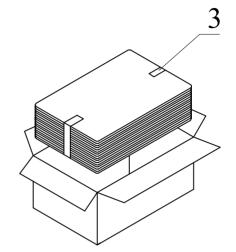
 mm

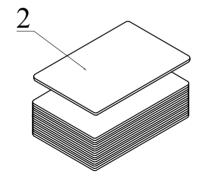
	Specification for Speaker	Page	8/9	
	KP1530SP1	Revision No.	1.0	
Model No. :		Drawing No.	KFC2871	

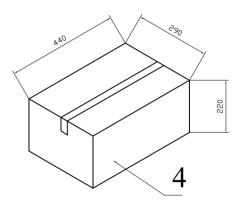
8. Packing



100Pcs







QTY: 2000Pcs 440 x290 x220

Specification for Speaker				Page	9/9				
N 4 = =1 =				Revision No.	1.0				
Model No. :			KP1530SP1	Drawing No.					
9. Revision									
Rev. No.	DATE	PAGE	DESCRIPTION			ВОМ			
1.0	2007.10.22		Primary						